
Logista

Results Presentation FY-2023



November 8th, 2023

Logista

Disclaimer

- This document has been prepared by Compañía de Distribución Integral Logista Holdings, S. A. ("Logista Holdings" or "the Company") for information purposes, and does not constitute an offer of purchase, sale or exchange, nor an invitation for an offer of purchase, sale or exchange of shares of the Company, nor any advice or recommendation with respect to such shares.
- This document contains certain statements that constitute or may constitute forward-looking statements about the Company, including financial projections and estimates and their underlying assumptions, which are no guarantee of future performance or results, and are subject to risks, uncertainties and other important factors, beyond the control of Logista Holdings, that could cause final performance or results materially different from those expressed in these statements. These risks and uncertainties include those discussed or identified in the documents filed by Logista Holdings with the relevant Securities Markets Regulators, and in particular, with the Spanish Market Regulator.
- Analysts and investors are cautioned not to place any reliance on such forward-looking statements, which reflect knowledge and information available as of the date of this document. The Company does not undertake to update or publicly revise these forward-looking statements in case unforeseen changes or events occur which could invalidate them, even if those changes or events make it clear that the statements will not be valid.
- Finally, it should be noted that this document may contain information which has not been audited and may contain summarized information. This information is subject to, and must be read in conjunction with, all other publicly available information, including, if necessary, any fuller disclosure document published by Logista Holdings.

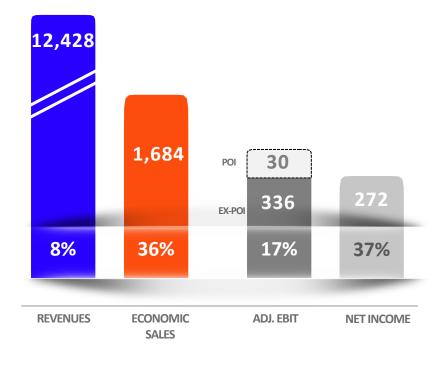


FY-2023 Key Highlights





Logista's Financial Highlights (FY-2023 M€, YoY¹%)



Key Financial Highlights¹

- **Revenues** of 12,428M€ (+8% YoY)
- **Relevant increase in Economic Sales** up to 1,684M€ (+36% YoY)
 - Iberia: 1,093M€ (+58% YoY)
 - Italy: 370M€ (+12% YoY)
 - France: 226M€ (+4% YoY)
- Adjusted EBIT of 366M€ (+17% YoY)

Including 30M€ of **profit on inventory**

Net Profit of 272M€ (+37% YoY)

Including 84M€ of financial income

FY-2023 Key Highlights – Diversification Strategy

Logista

2024

- 100% Acquisition of SGEL
 Libros Consolidation as the
 largest independent book
 distributor in Spain
- We will continue to seek further acquisitions

2023

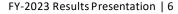
- 2020-2022
- Management change and new Diversification Strategy
- 70% Acquisition of **Speedlink** First foot in Netherlands

- 100% Acquisition of **Carbó Collbatallé** frozen food
 distribution
- 73.33%¹ Acquisition of **El Mosca** –temperaturecontrolled logistics and sea
 freight
- 100% Acquisition of **Gramma**Farmaceutici First foot in

 Pharma distribution in Italy

- YE-2023

 The developme
- The development of our diversification strategy has allowed us to reach non-tobacco economic sales of 51%²





Transaction & Business Description

- Integration with Logista Parcel since October 1st, 2022, after the acquisition of a 100% stake
- Additional capabilities in frozen and refrigerated logistic services specialised in the food sector

Synergies Implemented

- Combination of long-distance routes for food sector
- Combination of owned and external platforms within the same city (9 platforms already combined)
- Last mile delivery synergies in Madrid and Barcelona

Future Synergies

- Analysing further platforms combination
- Analysing personnel synergies between both companies
- Cross-selling opportunities between both companies



Transaction & Business Description

- Integration with Logista Freight since October 28th, 2022
- Two-step acquisition of a 73.33% stake; 60% in October 2022, and a further 13.33% in August 2023
- Additional capabilities in refrigerated logistic services
- Adding a new business line to Logista's catalogue of services with its sea freight business

Synergies Implemented

- Equipment of security systems in El Mosca trucks
- International and domestic route combination
- New GDP¹ certificate enabling pharma distribution from El Mosca
- Sea freight transportation, both internationally and to the Balearic and Canary Islands

Future Synergies

- Further fleet to be equipped with security systems
- Further route integrations to be implemented
- Analysis of further groupage business between Mosca/Freight/Carbó/Parcel
- Analysis of synergies in management tools

FY-2023 Key Highlights – Latest Acquisitions




- Acquisition closed on July 18th, 2023
- Description:
- Integrated logistics services provider for the pharmaceutical industry in Italy
- 2022 turnover of 8.5M€
- 2022 EBITDA: 0.5M€
- Acquisition price¹ of 3M€
- Investment Rationale
 - First milestone in the launch of Logista's pharmaceutical operations in Italy



- Acquisition closed on October 2nd, 2023, through Logista Libros.
- New business will be accounted for through equity method consolidation
- Description:
- Spanish book editor and distributor.
- 2022 turnover of 50M€
- 2022 EBITDA : 1M€
- Acquisition price¹ of 6M€
- Investment Rationale
 - Logista Libros consolidates its position as leading independent book distributor, adding educational books to the catalogue

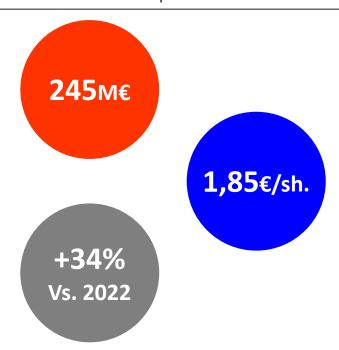
Benefiting from the current high interest rate environment through a credit line agreement with its major shareholder



Main terms of the credit line renewal

- Maximum drawdown limit increases to 3,000M€ vs 2,600M€
- Reference Rate¹ changes to **Euribor 6m**
- Spread remains at **0,75**%
- New terms effective in June 2024
- 3-year compulsory term for both parties

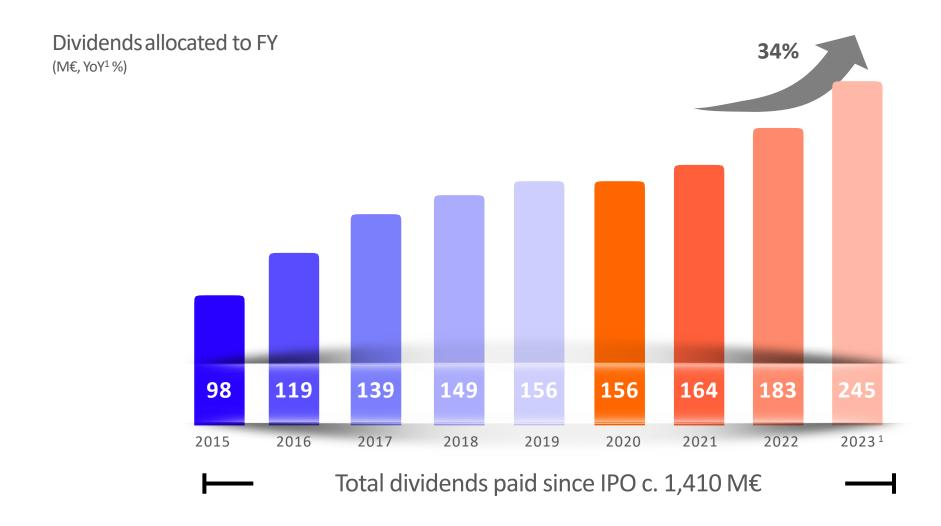
Dividend Proposal for 2023²



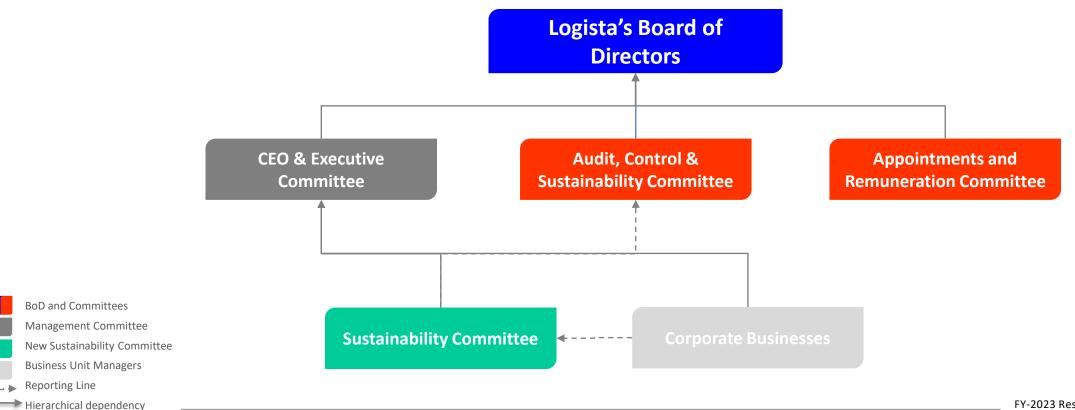
- 2023 net profit favours a high dividend proposal
 - Profit on inventory of 30M€ vs. 8M€ in 2022
 - Financial income of 84M€ vs. 22M€ in 2022

These two isolated effects add to a post-tax profit of 62M€¹

As per our dividend policy, proposal for 2023 will represents at least a 90% payout



Logista has updated its **Sustainability Polity** creating a new governance model for sustainability matters, including a new **Sustainability Committee**



FY-2023 Key Highlights – ESG Commitment





A Glimpse of ESG actions taken throughout the year

- 2020-2023 sustainable kilometres target achieved moving from 60% to 78.5% of total km¹
- During 2023 we invested in more efficient vehicles
- Additional solar PV installations have been included in certain warehouses.
- On Social matters we have reached agreements with several foundations

ESG commitment widely recognised



Top 9% in its industry Top 1% in Environmental matters in its industry



Rating AA (AAA to CCC scale)



Industry Top Rated ESG Risk Rating: 13.7/100 - low risk ESG Rating: 11/365 Transportation



Logista is part of this index since 2016



leading European Company in diversity and inclusion for 3 consecutive years



Inclusion in the Bloomberg Gender Equality Index in 2023



Leadership Category Rating A- (Rated on a A to D scale)









Best Practices









CDP Supplier Engagement Leader board 2022 (3rd year on a row)

Relevant ISO certifications







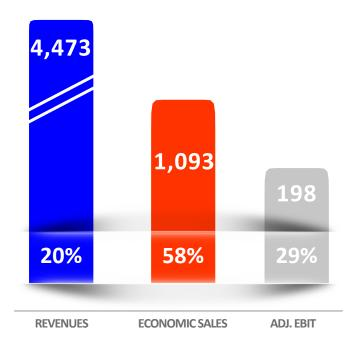


Iberia Business Overview

Logista

Iberia Financial Highlights

(FY-2023 M€, YoY¹%)





Tobacco Distribution

- Total volume² distributed decreased by 1.8%
- Change in **Inventories Value** of 27M€



Convenience Distribution

- Double digit YoY¹ growth on Economic Sales
- New distribution channels (restaurants) and new products



Transport

- Total Transport division doubling last year's Economic Sales
- Long Distance single-digit organic growth plus El Mosca integration
- Industrial Parcel double-digit organic growth plus Carbó integration
- Courier Business single-digit organic growth plus integration of Speedlink



Pharma

- Economic sales grew by 3%
- New logistic services contract with the Spanish Ministry of Health



Publications

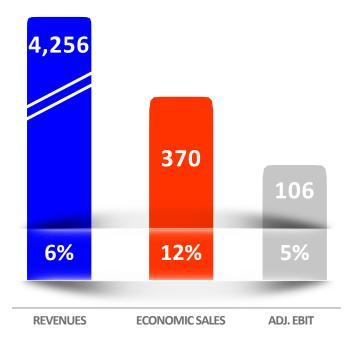
New exclusive contract with RBA

Italy Business Overview

Logista

Italy Financial Highlights

(FY-2023 M€, YoY¹%)





Tobacco Distribution

- Total volume² distributed remained stable with strong increase of NGP products which offset a 2.9% decrease in traditional tobacco
- Change in **Inventories Value** of -3.5M€



Convenience Distribution

 Double-digit growth in retail sales, driven by the sale of NGP products and new products sold



Pharma

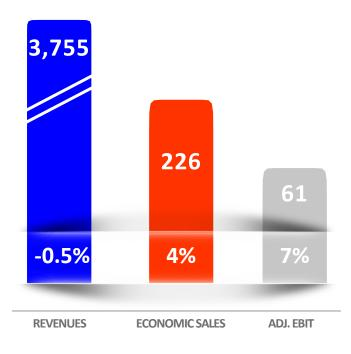
 On July 18th Logista acquired Gramma Farmaceutici, cornerstone for the Italian pharma distribution segment

France Business Overview

Logista

France Financial Highlights

(FY-2023 M€, YoY¹%)





Tobacco Distribution

- Total volume² distributed declined by 7.4% in France
- Accretive change in Inventories Value of 6.7M€



Convenience Distribution

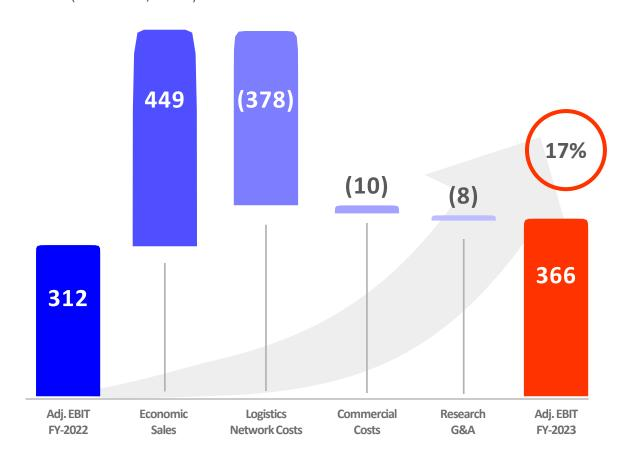
 Relevant increase in e-cigarrette sales, although still representing a small volume



Main Financials FY 2023



Adjusted EBIT (FY-2023 M€, YoY¹ %)



Economic Sales

- Positive performance in all major activities in Iberia, Italy and France
- Great contribution coming from new acquisitions in Iberia
- Profit on inventory driven by the changes in tobacco pricing and taxes

Adjusted EBIT

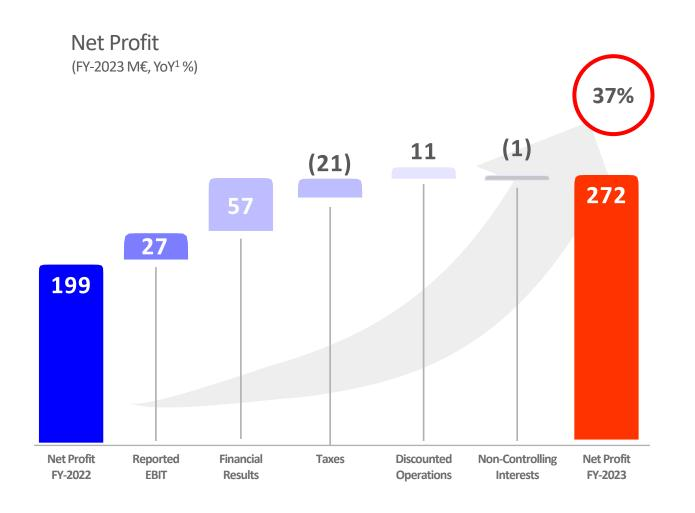
 17% YoY¹ growth driven by new acquisitions, organic growth and profit on inventory

Reported EBIT

• 10% YoY¹ growth up to 293M€ after restructuring costs of 14M€, mainly linked to the closure of a warehouse in France

Main Financials FY 2023

Logista



Financial Results

- 84M€ financial income vs. 22M€ last year
- Average ECB interest rate for the period of 3.12% + spread of 0.75%

Taxes

Effective tax rate of 25.9% vs 26.2% last year

Discontinued Operations

No discontinued operations in 2023

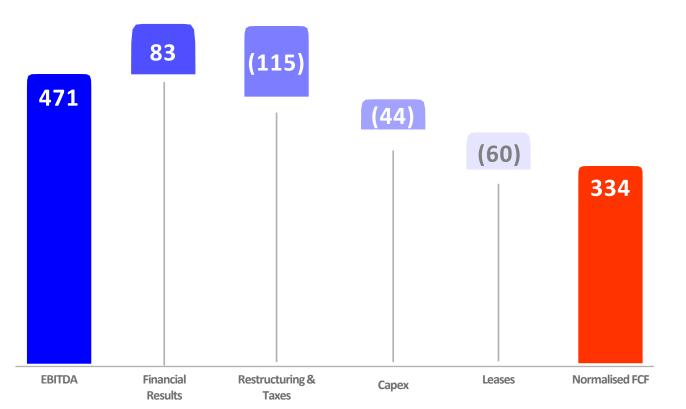
Net Profit

- 37% YoY¹ growth reflecting organic growth, integration of new acquisitions, profit on inventory and financial income
- Earnings per share of €2.07 vs. €1.51 in 2022

Main Financials FY 2023

Logista

Normalised Free Cash Flow (FY-2023 M€)



EBITDA

Positive organic growth added to the consolidation of the acquisitions led to a 23% increase in EBITDA vs. last year.

Financial Results

+83M€ financial results (cash) vs. 19M€ last year thanks to the increase in interest rates

Restructuring Costs

• Includes 5M€ of restructuring paid during the period. There are additional restructuring costs provisioned in the period for the closing of a warehouse in France

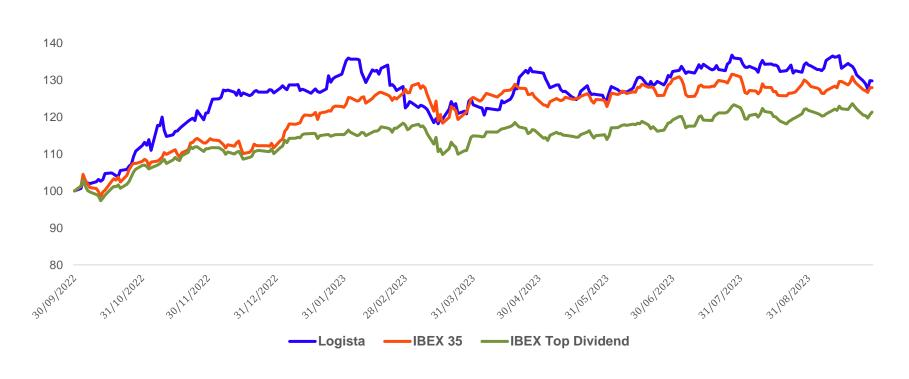
Capex

■ 44M€ of capex during the period including investments to increase productivity within warehouses of Italy and Pharma in Madrid

Cash Position

Cash & equivalent position as of year-end of 2,484M€

Share Price Performance in FY 2023





2023TSR1



2023 Share Price²



Max. Share Price³



Closing Remarks





- Logista is completing the full integration of the acquisitions
- Actively working on implementing synergies between the different businesses



- Robust results obtained during 2023
- Positive change on inventory value for the period of 30M€
- Benefitting from a high interest rate environment



- New Sustainability Governance on the back of an updated sustainability policy
- Solid ESG commitment confirmed by the inclusion in different ESG indexes and high ESG rating scores

Logista



- 1 Maintaining the dividend policy will be a priority in any scenario
- Following Logista's diversification strategy we continue to look for small and mid-size acquisitions
- Logista will continue to register sustainable growth

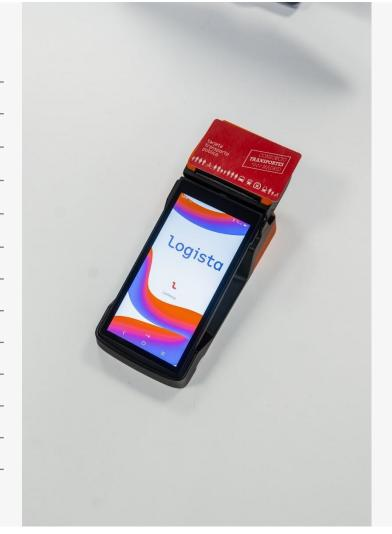
We expect **Adjusted EBIT for 2024 to grow mid-single digit** over 2023 excluding profit on inventory and any new potential acquisition

Appendix



Appendix. Revenues Evolution (By segment and activity)

M€	FY 2023	FY 2022	Δ%
beria	4,473	3,743	19.5%
Tobacco and related products	3,601	3,251	10.8%
Transport	837	457	82.9%
Pharmaceutical distribution	234	206	13.3%
Other businesses	18	18	(2.3%)
Adjustments	(216)	(191)	(13.6%)
taly	4,256	4,001	6.4%
Tobacco and related products	4,256	4,001	6.4%
France	3,755	3,774	(0.5%)
Tobacco and related products	3,755	3,774	(0.5%)
Adjustments	(57)	(54)	(6.9%)
Total Revenues	12,428	11,464	8.4%



Appendix. Economic Sales Evolution (By segment and activity)

M€	FY 2023	FY 2022	Δ%
lberia	1,093	692	57. 9%
Tobacco and related products	382	332	15.1%
Transport	679	318	113.4%
Pharmaceutical distribution	93	90	2.8%
Other businesses	17	18	(1.6%)
Adjustments	(78)	(66)	(18.3%)
Italy	370	331	11.9%
Tobacco and related products	370	331	11.9%
France	226	217	4.4%
Tobacco and related products	226	217	4.4%
Adjustments	(5)	(4)	(20.1%)
Total Economic Sales	1,684	1,235	36.3%




Appendix. Adjusted EBIT Evolution (By segment)

M€	FY 2023	FY 2022	Δ%
Iberia	198	154	29.0%
Italy	106	101	4.8%
France	61	57	6.8%
Total adjusted EBIT	366	312	17.1%



Appendix. Profit & Loss Account

M€	FY 2023	FY 2022	Δ%
Revenues	12,428	11,464	8.4%
Economic sales	1,684	1,235	36.3%
(-) Operating cost of logistics networks ¹	(1,160)	(782)	(48.3%)
(-) Commercial operating expenses ¹	(65)	(54)	(19.1%)
(-) Operating expenditure on research and central offices ¹	(94)	(86)	(9.0%)
Total operating costs ¹	-1,318	-923	(42.9%)
Adjusted EBIT1	366	312	17.1%
Margin ¹ %	21.7%	25.3%	(3.6 p.p.)
(-) Restructuring costs ¹	(14)	(11)	(25.6%)
(-) Amort. Assets acquired	(61)	(53)	(15.4%)
(+/-) Profit/(loss) on disposal and impairment	(1)	15	(104.6%)
(+/-) Profit/(loss) from equity-accounting companies	3	3	(7.8%)
Operating profit	293	266	10.1%
(+) Financial income	84	22	290.6%
(-) Financial expenses	(8)	(2)	233.7%
Profit/(loss) before tax	370	286	29.4%
(-) Corporate income tax	(96)	(75)	(27.7%)
Effective tax rate	25.9%	26.2%	(30bp)
(+/-) Profit/(loss) on discontinued operations	0	(11)	n.m.
(+/-) Other income/(expenses)			-
(-) Non-controlling interests	(2)	(0)	n.m.
Net profit	272	199	36.9%



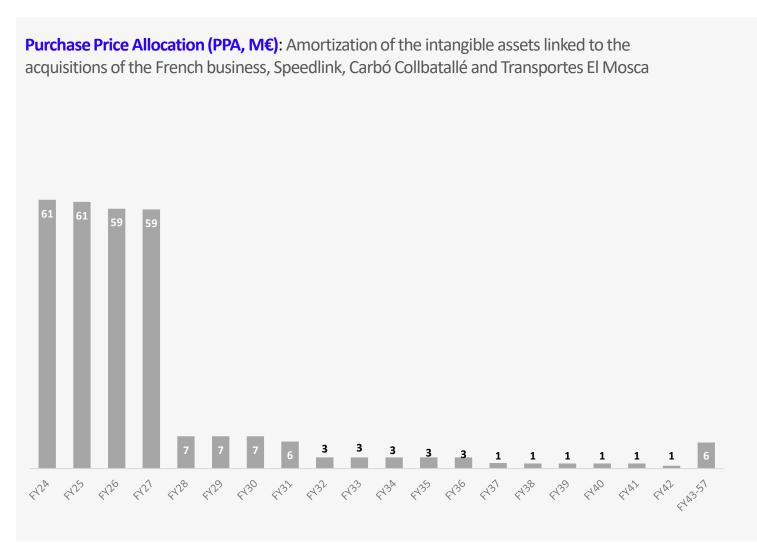
€	FY 2023	FY 2022	Change
TDA	471	383	87.7
Restructuring and other payments	(5)	(37)	31.8
Net financial income/(expense)	83	19	63.4
Normalised taxes	(109)	(86)	(22.8)
Investment	(44)	(37)	(7.4)
Rent payments	(60)	(31)	(29.6)
rmalised Cash Flow	334	211	123.0
Change in working capital	(124)	270	(395.1)
Effect of cut-off date on taxes	(6)	67	(72.7)
Divestments	3	16	(13.1)
Company acquisitions (M&A)	(182)	(15)	(166.5)
e Cash Flow	24	549	(524.3)



M€	September 2023	September 2022
Property, plant and equipment and other fixed assets	450	322
Net long-term financial investments	25	21
Net goodwill	1.010	932
Other intangible assets	319	313
Deferred tax assets	12	11
Net inventory	1.781	1.529
Net receivables and other	1.978	1.917
Cash and cash equivalents	2.484	2.648
Held-for-sale assets	4	0
Total Assets	8.062	7.694
Shareholders' funds	591	562
Non-controlling interests	5	5
Non-current liabilities	247	133
Deferred tax liabilities	236	232
Short-term borrowings	96	41
Short-term provisions	16	7
Trade and other receivables	6.872	6.715
Liabilities linked to assets held for sale	-	-
Total Liabilities	8.062	7.694



Appendix. Amortization of Intangible Assets - PPA





Appendix. Alternative Performance Measures

Logista

Economic Sales: equivalent to Gross Profit and used without distinction by the Group's Management to refer to the figure resulting from subtracting Procurements from the Revenue figure.

The Group's Management considers that this figure is a meaningful measure of the fee revenue which we generate from performing our distribution services and provides investors with a useful view of the Group's financial performance.

M€	FY 2023	FY 2022
Revenues	12.428	11.464
Procurements	(10.743)	(10.228)
Economic Sales (Gross Profit)	1.684	1.235



Adjusted Operating Profit (Adjusted EBIT): This indicator is calculated, basically, by deducting from the Operating Profit those costs that are not directly related to the revenue obtained by the Group in each period, thus facilitating the analysis of the Group's operating costs and margins.

The Adjusted Operating Profit (Adjusted EBIT) is the main indicator used by the Group's Management to analyse and measure the progress of the business.

M€	FY 2023	FY 2022
Adjusted EBIT /Operating Profit	366	312
(-) Restructuring Costs	(14)	(11)
(-) Amortization of Acquired Assets	(61)	(53)
(+/-) Net Loss of Disposals and Impairment of Non-Current Assets	(1)	15
(+/-) Share of Results of Companies and Other	3	3
EBIT (Profit from Operations)	293	266




Appendix. Alternative Performance Measures

Logista

Adjusted Operating Profit margin over Economic Sales: calculated as Adjusted Operating Profit divided by Economic Sales (or, indistinctly, Gross Profit).

This ratio is the main indicator used by the Group's Management to analyse and measure the profitability obtained by the Group's typical activity in a given period.

M€	FY 2023	FY 2022	%
Economic Sales	1.684	1.235	36.3%
Adjusted EBIT	366	312	17.1%
Margin over Economic Sales	21.7%	25.3%	(357) p.b.



Appendix. Alternative Performance Measures



Operating costs: these include the costs of logistics networks, commercial expenses, research expenses and head office expenses that are directly related to the revenues obtained by the Group in each period. It is the main figure used by the Group's Management to analyse and measure the performance of the costs structure. It does not include restructuring costs or amortisation of the assets derived from the acquisitions.

Operating costs of each segment do not include the expenses of the corporate centre. However, the expenses of the corporate centre are included in the total Group's operating costs in order to show the operating behaviour of each geographical area.

Reconciliation with Interim Consolidated Financial Statements:

M€	FY 2023	FY 2022
Logistics network costs	1.233	843
Commercial expenses	65	55
Research expenses	2	2
Head office expenses	93	86
(-) Restructuring costs	(14)	(11)
(-) Amortisation of Acquired Assets	(61)	(53)
Operating Costs or Expenses in management accounts	1.318	922



Non-recurring costs: This term refers to those expenses which, although they might occur in more than one period, do not have continuity in time (unlike operating expenses) and only affect the accounts at a specific moment.

This figure helps the Group's Management to analyse and measure the performance of the Group's activity in each period.

Recurring operating costs: this term refers to those expenses which occur continuously, and which allow the Group's activity to be sustained. They are calculated from the total operating costs minus the non-recurring costs defined in the previous point.

This figure helps the Group's Management to analyse and measure efficiency in the activities carried out by the Group.

Restructuring costs: are the costs incurred by the Group to increase the operating, administrative and commercial efficiency in our organisation, including the costs related to re-organisation, dismissals and closures or transfers of warehouses or other installations.

Non-recurring results: this term refers to the year's results that do not have continuity during the year and only affect the accounts at a specific moment. Their amount is included in the operating profit.





Your partner along the way, all the way